

THERMODYNAMIC WATER HEATER

TWH 200 E and TWH 300 E:

Thermodynamic water heater on ambient air or on outside air with electrical resistance.

TWH 300 EH:

Thermodynamic water heater on ambient air or on outside air with heat exchanger for connecting to a boiler or solar, and electrical resistance.



TWH

TWH floor-standing thermodynamic storage water heaters can be connected to the ambient air or the outside air down to -5° C.

They enable domestic hot water to be heated up to 65°C and are therefore perfectly suitable for the replacement of an electric water heater.

The TWH 200 E and 300 E models are fitted with a 2.4 kW safety resistor. The TWH 300 EH models are also fitted with a 1.6 kW electrical safety resistor and an additional exchanger for hydraulic back-up by boiler or solar system.

They comprise principally:

- Enamelled tank, protection by impressed current anode
- Rotary compressor
- Evaporator made of copper pipes and aluminium vanes
- Aluminium condenser fitted around the tank
- Specific regulator for a DHW application, including programming various operating modes, auxiliary heating management, the anti-legionella function, the antifreeze mode, automatic defrosting (see page 3).
- Very thick insulation (0% CFC)

CONDITIONS OF USE

Max operating temp.: - tank: 90°C

- exchanger (TWH 300 EH): 90°C

Max operating pressure: - tank: 10 bar

- exchanger (TWH 300 EH): 10 bar

Air temperature for heat pump functioning: - 5 to + $35^{\circ}C$





Thermodynamic module air/water

Domestic hot water

Electricity (energy supplied to the compressor)





Natural renewable energy free of charges

EASYLIFE



THE VARIOUS MODELS AVAILABLE



Thermodynamic water heater		Model		Capacity I	Heat pump output kW
	With heat pump on ambient air or outside air for DHW heating until 65°C	With electrical safety resistance	TWH 200 E TWH 300 E	210 270	1.7 1.7
		With electrical safety resistance and heat exchanger for connecting to a boiler or solar	TWH 300 EH	265	1.7

TECHNICAL SPECIFICATIONS

TWH 300 EH

1

2

5

connector) G 3/4"

Øl6mm

Ø16 x 12mm

(4)

6

ŏ

 $\overline{\mathbf{G}}$

£

4

6)

3

2

Hydraulic exchanger inlet G 3/4" (5) Sensor tube for exchanger sensor

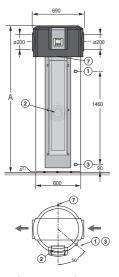
Hydraulic exchanger outlet G 3/4"

Condensates evacuation tube PVC

134567

Main dimensions (mm and inches)

TWH 200 E - TWH 300 E



TWH 200 E 300 E A (mm) 1 690 2 000

(1) DHW outlet (without or with dielectric connector) G 3/4" (2) Electrical resistance

TECHNICAL SPECIFICATIONS

Max operating temp.:

- tank: 90°C

- exchanger (TWH 300 EH): 90°C

Max operating pressure:

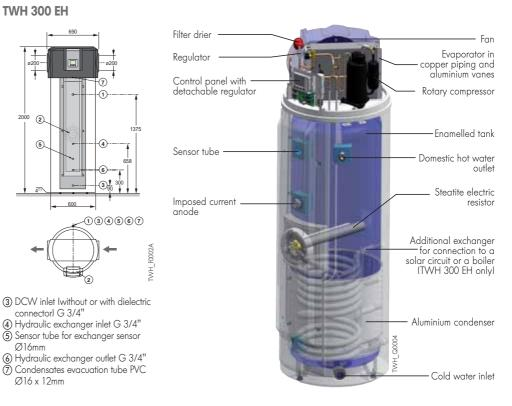
- tank: 10 bar
- exchanger (TWH 300 EH): 10 bar

Air temperature for heat pump functioning: - 5 to + 35°C

Model	тwн	200 E	300 E	300 EH
Capacity		210	270	265
Heat pump output*		1700	1700	1700
Absorbed electrical power by the heat pump*		500	500	500
COP*		3.5	3.7	3.6
Electrical resistance output		2400	2400	1600
Power supply voltage	V	230 V Mono	230 V Mono	230 V Mono
Circuit breaker	A	16	16	16
Exchanger surface of TWH 300 EH		-	-	1
Heating time 15-51°C		5	7	7
Quantity of DHW provided at 40°C (cold water at 15°C)		240	357	358
Qpr	kWh/24h	0.73	0.67	0.75
Air flow rate	m ³ /h	385	385	385
Available air pressure	Pa	50	50	50
Maximum length of the ø160 air connection		10/20	10/20	10/20
Refrigerant R 134 A		1,45	1,45	1,45
Sound pressure**		<mark>39</mark>	<mark>39</mark>	<mark>. 39</mark>
Weight empty	kg	92	105	123

* Value for water heating from 15 to 51°C with air inlet temperature of 15°C and 70% HR according EN 255-3 ** at 2 m from the appliance

COMPONENTS



2

THE CONTROL PANEL

Presentation of the control panel

The control panel fitted to TWH thermodynamic water heaters consists of an easy to use, intuitive, programmable control system, which is also detachable to be wall-mounted in the desired place. It is used to select various operating modes (Automatic, Eco, Boost and Holidays). Domestic hot water production can be further optimised thanks to the off peak/ peak hours contact or via suitable timer programming: three adjustable DHW comfort periods per day can therefore be programmed. The control system can also be used to regulate the desired volume of domestic hot water with management of the tank heating mode (visualised on the display unit): by the HP module, the electric resistor, the hydraulic back-up (TWH 300 EH model) or the various modes combined. It also incorporates a time metering function as well as other functions such as antifreeze protection, anti-legionella, automatic defrosting.

Setting the operating mode: Automatic: «DHW comfort» programme ena-bled, DHW production is handled by the HP blea, DHV production is nanalea by the HP module and the electric back-up, if necessary (plus hydraulic back-up for TWH 300 EH) Eco: «reduced» programme enabled, DHW production is handled only by the HP module Display Boost: forced operation, DHW production is handled simultaneously by the HP module and the electric back-up land the hydraulic back-up, where applicable) for a period of 3 hours modifiable) generously sized with simple, intuitive display of the operating modes, timer programming, water quantity or number of baths available, etc. **Holidays:** no DHW production for a program-mable period; the DHW temperature is none-theless kept at +10°C to guarantee antifreeze protection or Validation key «Menu» key - Access to the settings (time/date/programme) Navigation keys and parameter settings with + or -The meters and other parameters And the error history or Reset key

OPTIONAL EQUIPMENT




Adapter sleeve Ø 200 on 160mm - Package EH 205 90° elbow Ø 160mm - Package EH 77

EH 206



Insulated flexible duct Ø 160mm, length 3 m - Package EH 206 Set of fixing clamps Ø 160mm - Package EH 207



Passages through walls Ø 160mm - Package EH 208



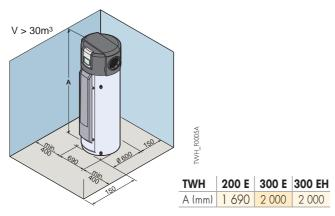
TWH_Q0011

Outside grate Ø 160mm (aluminium) - Package EH 209

INFORMATION REQUIRED FOR INSTALLATION

INSTALLING

To ensure sufficient air renewal, the minimum volume of the room must be 30m³.



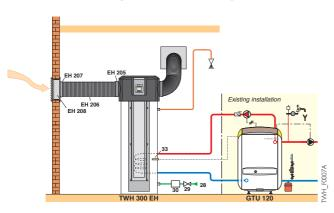
ELECTRICAL CONNECTION

TWH thermodynamic water heaters are delivered with one 230 V/50 Hz power cable. The electrical connection must be in compliance with the NFC 15.100 standard. The water heater must be powered by an electrical circuit comprising an omnipolar switch with an opening gap > 3mm, protected by a 16 A circuit breaker.

Hydraulic connection (TWH 300 EH model)

Coupling with solar collectors (collector surface areas between 3 and 5m² are suitable) makes it possible to meet basic DHW needs during the day; additional needs up to 65°C can then be provided by the HP module.

TWH 300 EH with hydraulic boiler back-up



89 Container to solar fluid **90** Antithermosiphon loop

112a Solar collector sensor **112b** Solar DHW tank sensor

draining circuit 129 Duo-pipes

Collector field

Thermostatic mixer tap

114 Primary solar circuit filling and

132 Complete solar station with DIEMASOL control unit

109

131

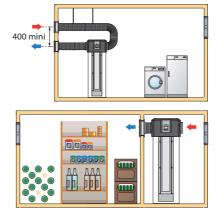
Key

- 27 Non-return valve28 Domestic cold water inlet
- Pressure reducer
- 30 Sealed safety device calibrated to 7 bar
- 33 Domestic hot water temperature sensor Domestic hot water outlet
- 79 Primary outlet of heat
- exchanger Primary inlet of heat exchanger 80
- 88 Solar circuit expansion vesse

DE DIETRICH THERMIQUE

S.A.S. with corporate capital of 22 487 610 \in 57, rue de la Gare - F - 67580 Mertzwiller Tel. +33 3 88 80 27 00 - Fax +33 3 88 80 27 99 www.dedietrich-heating.com.

Examples of installations:



Connection to the outside air

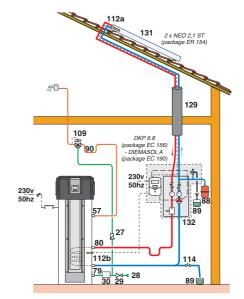
In a cellar (unheated room): can be used to recover calories from the room and keep products cool, for example.

INVH_F0005

The TWH is fitted with a «Peak Hours/Off Peak Hours» contact, allowing it to be installed as a replacement for an existing electric water heater without having to modify the installation. Connection of this contact also makes it possible not to enable operation of the HP module and the electric back-up during peak hours (to give priority to heating by hydraulic solar backup, for example, on the TWH 300 EH models).

Coupling with a boiler can provide additional comfort if DHW needs are temporarily higher.

TWH 300 EH with hydraulic solar back-up



WH_F0008/



